
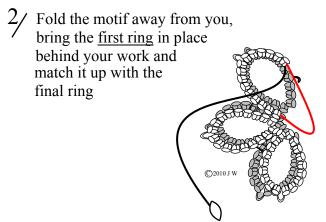
How to join the last ring to the first ring - a 'folded' join

The rings in this sample are: 3 - (or +) 6 - 6 - (+ on the 6th ring) 3

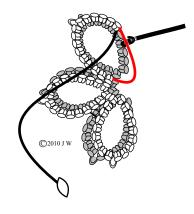
1/ Work the final ring as far as the join



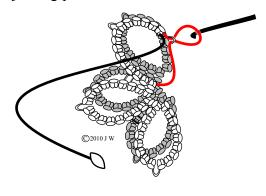
3/ insert a crochet hook through the picot that you wish to join to from the back



hook the working thread (the one round your hand NOT the shuttle thread) and draw a loop through the joining picot



5/ now pass your shuttle through the loop from front to back
NB make sure that the loop hasn't twisted



6/ adjust the threads, as for a normal join, then work a second half stitch



// complete the ring according to the pattern

